FLOS

MY WAY 110X200

Insulation class Beam angle Mounting Lamps description	Class I 88° Wall surface Mid-Power Led: I 3W - I 577 Im ≠ FIXT 763 Im - 3000K/CRI 80 - 220-240V
Environment	Indoor, Outdoor
Notes	We recommend using a connection system with a degree of protection greater than or equal to the degree of protection of the luminaire.
Technical description	Aluminum die-cast body EN AB-47100 (low copper content). High-resistance coating: after a sandblasting treatment of all components to make the surface porous and ensure a greater adhesion of the paint, the external coating is applied with a double layer with epoxy powders according to the QUALICOAT standard. The first layer of epoxy powder gives chemical and mechanical resistance, the second finishing layer of polyester powder ensures resistance to UV rays and atmospheric agents. The painted surfaces are treated with alkaline and acidic washes, then rinsed with demineralized water, subjected to a chemical conversion treatment to protect against oxidation. Frosted polycarbonate diffuser, UV- stabilised, glued to the head of the product to ensure a watertight seal.



My Way 110x200

designed by Piero Lissoni

Luminaire for outdoor use for built-in installation on the wall with LED light source. Integrated 220/240V power source. Supplied with a 120 mm section of outgoing neoprene cable and IP67 cable connection system.

ELECTRICAL

Transformer type	Electronic
Transformer availability	Included
Transformer mounting	Integral
Emergency	Without
Voltage (V)	220/240

PHYSICAL

Aiming	
Weight (kg)	
Number of heads	

Fixed 0,95

I

 F4354001
 White

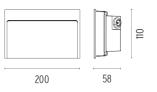
 F4354006
 Grey

 F4354033
 Anthracite

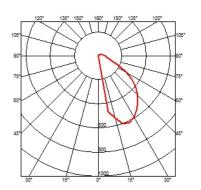
 F4354030
 Black

 F4354018
 Deep Brown









FLOS



My Way 110x200 . Accessories

Electrical





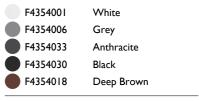
2 way terminal block 3 poles IP68 7-12 mm cables



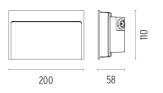
My Way 110x200

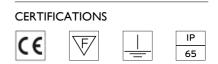
designed by Piero Lissoni

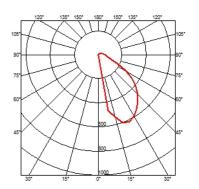
Luminaire for outdoor use for built-in installation on the wall with LED light source. Integrated 220/240V power source. Supplied with a 120 mm section of outgoing neoprene cable and IP67 cable connection system.



DIMENSIONS







FLOS

My Way 110x200 . Accessories

Mounting





My Way 110x200 . Lamps



Mid-Power LED

Lamp category: LED Socket: Special base Lamp type: Power LED



My Way 110x200

designed by Piero Lissoni

Luminaire for outdoor use for built-in installation on the wall with LED light source. Integrated 220/240V power source. Supplied with a 120 mm section of outgoing neoprene cable and IP67 cable connection system.



DIMENSIONS

